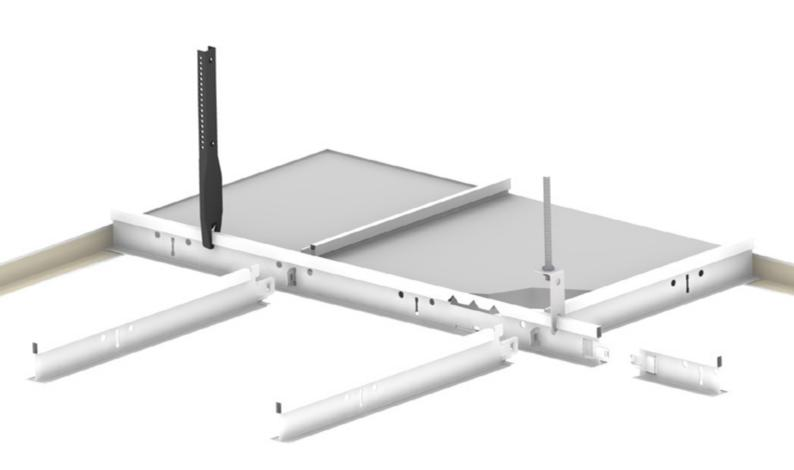


DATASHEET

Chicago Metallic T15 Click D2790 ECR Class D



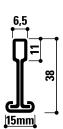
Chicago Metallic T15 Click D2790 ECR Class D

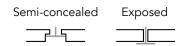
- 15mm grid with Enhanced Corrosion Resistant finish
- All grid components are extra galvanised with double side painting
- The system includes accessories and wall angles also with Class D protection
- For use in harsh, Class D environments, eg. swimming pool areas, kitchens etc.

Cross-section

Compatible tiles

Coupling





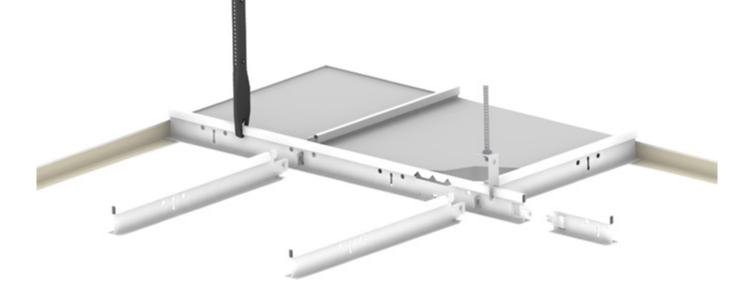


Assortment

Product group		Component description	Height (mm)	Length (mm)	Colour	Pcs per pack	Lm per pack	Kg per pack	Carton per pallet	Kg per pallet
Main runner										
T15 D MR CL&HK	1 .11. [Main runner T15 Click ECR Class D	38	3600	001	15	54	20.6	50	1032
	Cross tee									
T15 D CT CLICK	- T	Cross tee T15 Click ECR Class D	38	600	001	45	27	8.5	70	595
T15 D CT CLICK	A TOTAL	Closs tee 113 Click ECN Class D	38	1200	001	45	54	16.5	72	1187
Wall angle options										
L24x24 D		ECR Class D Perimeter trim / Hanger 24 x 24 x 3050mm		3050	001	40	122	27	60	1620
L19x24 D		L-wall angle 24 x 19mm ECR Class D	24	3050	001	40	122	23	60	1379
	Accessories									
FH B D		Special hanger bent / ECR class D	57.5			100		1.5		
TR D M6		Threaded rod M6 / ECR class D / L=1000mm		1000		100		16.7		
NUT D M6	9	Nut M6 / ECR class D				100		0.2		
HDC 1	M	Plastic hold down clip for tile thickness 15-20 mm (A edge), 15-30 mm (E edge), 20-25 mm (X, M, Z edge), 20-30 mm (D edge)				100		1.34	48	80
HDC 2	M	Plastic hold down clip for tile thickness 25-30 mm (A edge), 40 mm (E, D edge)				150		1.65	48	95

Contact Rockfon® for the full range of wall angles and accessories.

Please note that some - not all - products are available in colour. To see which colours are available, please check the assortment table in the relevant Product Datasheet. If you need further assistance or have specific colour preferences, please contact Rockfon.



Position of slots and suspension holes

Product group	Component description	Height (mm)	Length (mm)	Slots	Distance between slots (mm)
T15 D MR CL&HK	Main runner T15 Click ECR Class D	38	3600	36	50 / 100 / 34 × 100 / 50
T15 D CT CLICK		38	600	1	300 / 300
T15 D CT CLICK	Cross tee T15 Click ECR Class D	38	1200	3	300 / 300 / 300

Performance



Load bearing capacity

Kg/m²							
		Maximum deflection					
Hanger distance (mm)	Module size (mm)	2.5 mm	4.0 mm				
1200	600 x 600	8.1	13.5				
1200	1200 x 600	8.9	14.7				



Reaction to fire

Α1





Understanding the performance of Chicago Metallic grids and accessories



Reaction to fire

Reaction to fire is classified in accordance with EN 13501-1. Chicago Metallic steel grids and accessories are non-combustible.



Fire resistance

A range of Chicago Metallic steel grids are tested in combination with different Rockfon tiles and are classified in accordance with European norm EN 13501-2 and/or national norms.



Colours

Chicago Metallic grids are available in various colours from the RAL and NCS systems, which are measured following the ISO 7724-2 and ISO 7724-3 standards. The actual colours may deviate slightly from the RAL and NCS references. Chicago Metallic grids are available in a variety of finishes from matt to high gloss, with a respective average of < 5, 15 and 50 units at a 60° angle. The matt finishing is measured at an angle of 85°. See the colour legend for their average values. The gloss unit is measured in accordance with EN13523 part 2.



Corrosion resistance

Chicago Metallic products produced from hot dip galvanised steel following the Sendzimir process comply with the corrosion classes of the product standard EN 13964 (A, B, C, D). The standard systems in class B are protected with 100 g/m² zinc evenly applied on both sides. The enhanced corrosion resistance (ECR) systems and accessories in class C or D have respectively a layer of 100 g/m² and 275 g/m² zinc evenly applied on both sides and are protected with an additional layer of 20 micron paint per side.



Load bearing performance

The load bearing performance (max. kg/m² load applicable to the grid system without exceeding the allowable deflection of the individual components) is tested in accordance with the EN 13964 standard. The accumulative value of the system deflection, shown on the data sheets, does not exceed the max. deflection as given in class 1 of the standard. Special project configurations deviating from the standard module sizes mentioned in the data sheets must be calculated by Rockfon technical services.



Cleaning

All Chicago Metallic grids can be cleaned with water and a mild detergent in combination with a melamine foam sponge or microfiber cloth.

Colour legend

Please note that some – not all – products are available in colour. To see which colours are available, please check the assortment table in the relevant Product Datasheet. If you need further assistance or have specific colour preferences, please contact Rockfon.

White 001

White 901

White 01 White 916 Matt White 11

L value: 93 Gloss: 2 at both a

Platinum 54

Alugrey 04

Galvanised 00 Galvanised 69

Matt Black 88

Gloss: 4.5 at 60° angle and 11.5 at 85° angle

Brushed Alu 534

High Gloss Chrome 14 Carrara 57

High Gloss

White 001 / White 001 (8WW) RAL 9003 / RAL 9003

Black 08 / Black 08 (8BB) RAL 9005 / RAL 9005 White 001 / Black 08 (8WB) RAL 9003 / RAL 9005 Alugrey 04 / Black 08 (8GB) (8AL 9006 / RAL 9005

Rockfon Color-all®



^{*} Colour contains effect pigments.

Please note that some – not all – products are available in colour. To see which colours are available, please check the assortment table in the relevant Product Datasheet. If you need further assistance or have specific colour preferences, please contact Rockfon.

NCS codes are closest colour match. The actual colour of the Rockfon Color-all® grid may deviate slightly from printed colours due to the texture of the surface. Samples are available upon request.

^{**} Colour is between NCS S 5030-R90B and NCS S 6030-R90B.

Sounds Beautiful